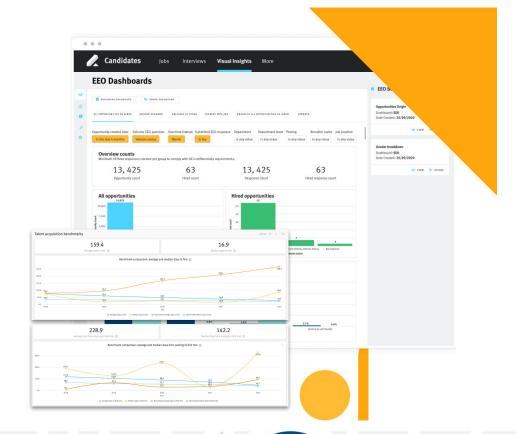


Visual Insights Knowledge Series

Leveraging Benchmark & DEI Data to Build Recruitment Strategies



Today's Speakers



Chris WinklerProduct Marketing



Taylor CarrollSolutions Consultant



AGENDA

- Introduction to Visual Insights
- Diversity Reporting with Visual Insights
- Talent Benchmarking with Visual Insights
- Live Demo of Visual Insights
- Q&A





OUR MISSION IS

To offer talent leaders the **reach** of a marketing leader, the **forecast** of a sales leader, and the **insight** of a finance leader in a unified talent acquisition suite.

BECAUSE WE BELIEVE IN THE VALUE OF

Connecting human potential to meaningful work.

















Introduction to:

Visual Insights

Top challenges facing talent leaders



Talent metrics are **key to achieving hiring goals**



Hiring teams do not have the resources they need to make data-driven decisions

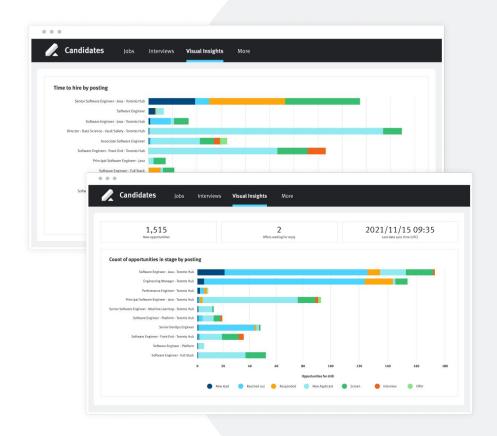


TA teams **spend time building spreadsheets and dashboards** by
hand to help deliver insights



We've done the data work so you can move faster and hire smarter.

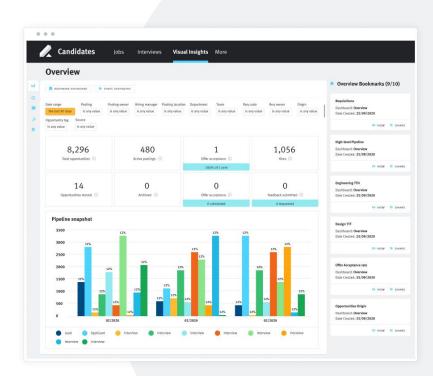
- Visual Insights is a series of curated dashboards native in Lever.
- Our dashboards were built from customer insights and industry best practices.





The three pillars that empower data-driven recruiting:

- Move faster and hire smarter
- Data for everyone
- Uncover insights at the speed of your business





What we will be focusing on today:

EEO Dashboard **Diversity Dashboard**

Talent Benchmark
Dashboard

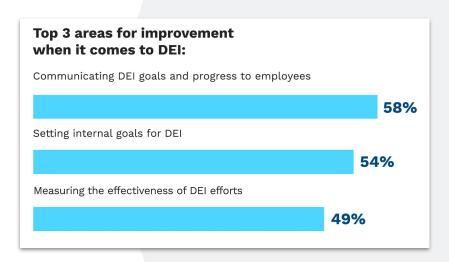




Diversity Reporting

The importance of DEI reporting

- Regular reporting keeps DEI goals in focus and top of mind for the TA team as well as at the executive level.
- Helps you understand if there is unconscious bias at any point within your recruitment process and whether internal trainings are necessary.
- Allows you to take a closer look at what hiring programs are working and attracting a diverse group of candidates.



Lever 2021 Report Highlights: The State of Diversity, Equity, and Inclusion Efforts



Hiring results are the most used metric to determine the effectiveness of DEI programs.



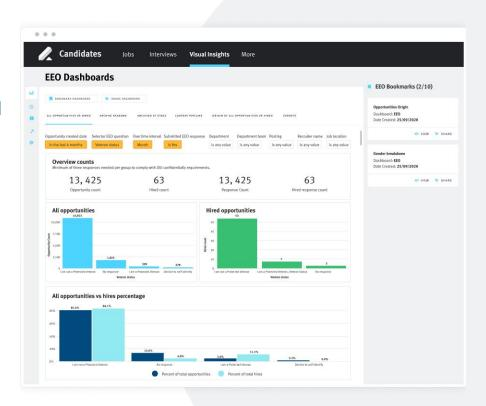
Lever 2021 Report Highlights: The State of Diversity, Equity, and Inclusion Efforts



Take a data-driven approach towards inclusive hiring.

Build a data-driven hiring strategy that supports DEI initiatives and the journey towards becoming a truly inclusive organization.

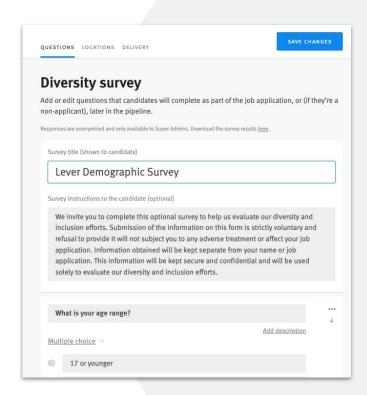
- Measure the diversity of your current candidate pool
- Understand feedback scores by diversity
- Track the diversity of your recent hires.





Automate the way you collect diversity & EEO data

- Build a custom diversity survey or leverage the standardized EEO survey to automatically request candidate information at the recruiting stage of your choice.
- Visual Insights diversity & EEO dashboards are based on the data you collect in your diversity/EEO surveys







Talent Benchmarking

Why understanding benchmarks is important

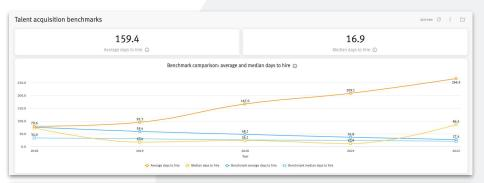
- Building data-driven recruitment strategies is critical towards your TA team's success and in meeting company hiring goals.
- Knowing industry benchmarks and using those insights to learn how your team stacks up against other talent teams can help you take your recruitment model to new heights and build a more proactive talent acquisition strategy.

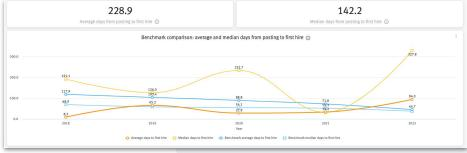




Continue to improve with talent benchmark data.

- Compare your KPIs to other Lever customers to understand how you stack up.
- Benchmark:
 - Average & Median Days to Hire
 - Average & Median Days from Posting to First hire and Last hire
 - Average & Median Hours to Complete
 Feedback







Visual Insights in LeverTRM by Role

Role **Dashboards**

Talent Leader & **Talent Ops** (Super Admin & Admin)

- Offers
- EEO (all)
- Diversity (all)
- Overview
- Pipeline
- Nurture

- Postings
- Interviews
- Compliance
- Sources
- **Talent Acquisition Benchmarks**

Talent Relationship

Management

Recruiter (Team Member)

- Interviews

Operations

- Feedback
- Performance

Hiring Manager (Limited Team Member) Hiring Manager Postings

Recruiter Current

- **Hiring Manager Requisitions**
- Hiring Manager Pipeline





Live Demo!

Now available in this Summer Release:

- Visual Insights is available to ALL Lever customers at no extra cost.
- Keep an eye out for emails containing a guide on Visual Insights and additional help content.





Assets that help

Lever State of Diversity, Equity, and Inclusion Efforts

The Lever 2022 Talent Benchmark Report







Webinars in the Visual Insights Knowledge Series

- Understanding Visual Insights for Talent Leaders and Talent Ops (On-Demand)
- Understanding Visual Insights for Recruiters and Hiring Managers (On-Demand)
- Leveraging Benchmark and DEI Data to Build Recruitment Strategies (On-Demand)
- August 23, 2022 at 10am PT / 1pm ET: Introduction to Advanced Analytics and Data Explorer



Thank You!